

Multilayer Ceramic Chip Capacitors

CGA4C2C0G1H103J060AA



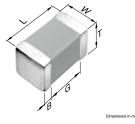






TDK item description CGA4C2C0G1H103JT****

Applications	Automotive Grade	
Feature	General General (Up to 50V) AEC-Q200 AEC-Q200	
Series	CGA4(2012) [EIA 0805]	
Status	Production	



Size		
Length(L)	2.00mm ±0.20mm	
Width(W)	1.25mm ±0.20mm	
Thickness(T)	0.60mm ±0.15mm	
Terminal Width(B)	0.20mm Min.	
Terminal Spacing(G)	0.50mm Min.	
Recommended Land Pattern (PA)	1.00mm to 1.30mm(Flow Soldering)	
neconimended Land Fattern (FA)	0.90mm to 1.20mm(Reflow Soldering)	
Recommended Land Pattern (PB)	1.00mm to 1.20mm(Flow Soldering)	
Neconimended Land Fattern (FB)	0.70mm to 0.90mm(Reflow Soldering)	
Recommended Land Pattern (PC)	0.80mm to 1.10mm(Flow Soldering)	
neconfillended Land Fattern (PC)	0.90mm to 1.20mm(Reflow Soldering)	

Electrical Characteristics		
Capacitance	10nF ±5%	
Rated Voltage	50VDC	
Temperature Characteristic	C0G(0±30ppm/°C)	
Q (Min.)	1000	
Insulation Resistance (Min.)	10000ΜΩ	

Other		
Coldoring Mathed	Wave (Flow)	
Soldering Method	Reflow	
AEC-Q200	Yes	
Packing	Punched (Paper)Taping [180mm Reel]	
Package Quantity	4000pcs	

[!] Images are for reference only and show exemplary products.

[!] This PDF document was created based on the data listed on the TDK Corporation website.

[!] All specifications are subject to change without notice.

CGA4C2C0G1H103J060AA

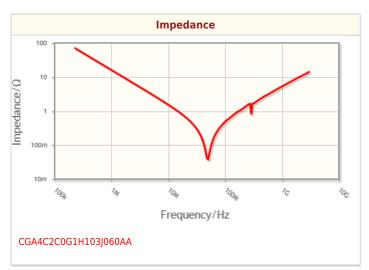


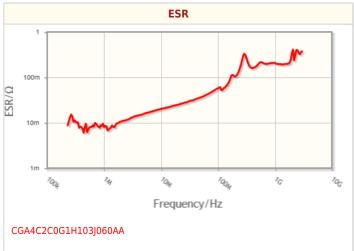


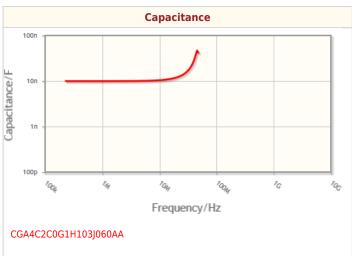


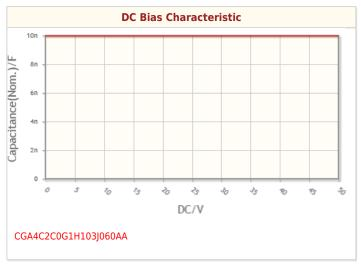


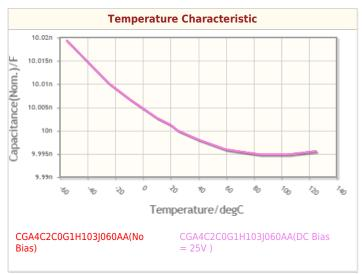
Characteristic Graphs(This is reference data, and does not guarantee the products characteristics.)











[!] Images are for reference only and show exemplary products.

[!] This PDF document was created based on the data listed on the TDK Corporation website.

[!] All specifications are subject to change without notice.

CGA4C2C0G1H103J060AA

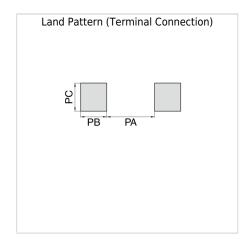








Associated Images



[!] This PDF document was created based on the data listed on the TDK Corporation website.

[!] All specifications are subject to change without notice.